
PRODUCT



SOLARWATT Panel vision M 5.0 black vision M 5.0 pure

Glass-Glass-Module

Solid quality with high performance

Thanks to their design Solarwatt glass-glass modules deliver the highest long-term yields. They are robust and resilient. Bifacial TOPCon half-cut-cells enable modules that are optimized for maximum performance.

The solar cells are embedded almost indestructibly in the glass-glass composite and thus optimally protected against all weather effects and mechanical stress. Solarwatt can therefore offer a 30-year warranty on performance and product quality.



SUSTAINABILITY



low CO₂ footprint

< 220 kg eq CO₂ / Modul*, 50 % less CO₂ than standard modules and certified according to PPE2 criteria



fair production conditions

no forced or child labour, fair pay and regular audits by independent auditors



high recycling rate in raw materials aluminum: 75 %, cell silicium: 45 % sustainable use through maximum durabi-

lity and recycling at the end of the product life cycle

 * Specification without frame, with frame: < 240 kg eq CO_2/module

PRODUCT QUALITY

- performance: 440 Wp to 455 Wp
- bifacial TOPCon half-cut-cells
- LeTID tested and PID protected
- ammonia resistant
- salt mist resistant
- intensive hailstorm resistant

SERVICE

30 year product warranty

as per "Warranty conditions for SOLARWATT Panel vision"

30 year performance warranty

on 90 % of nominal power as per "Warranty conditions for SOLARWATT Panel vision"

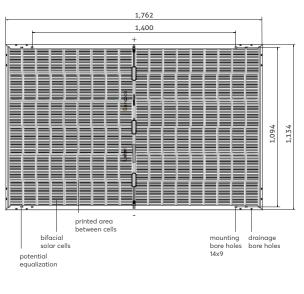
simple returns policy

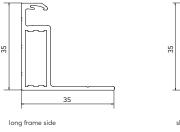
as per "Delivery terms for Solarwatt solar modules"

Solarwatt GmbH | Maria-Reiche-Str. 2a | 01109 Dresden | Germany T +49-351-8895-555 | F +49-351-8895-100 | solarwatt.com Certified acc. to DIN EN ISO 9001, 14001, 45001, 50001



DIMENSIONS





35		
		20
	short	frame side

5

Module technology	Glass-glass laminate; aluminum frame black (style, black) or silver (pure)
Covering material Encapsulation Backing material	Tempered solar glass with anti-reflective finish, 2 mm Solar cells in POE encapsulation Tempered glass partially printed (spaces between the cells) in black (black) or white (pure), 2 mm
Solar cells	108 monocrystalline, bifacial, high power TOPCon-solar cells
Cell dimensions	182 x 93 mm
L x W x H / Weight	1,762 ^{±2} x 1,134 ^{±2} x 35 ^{±0,3} mm / 24.8 kg
Connection technology	Cables 2x 1.2 m / 4 mm² Stäubli Electrical MC4-Evo 2 connectors
Bypass diodes	3
Max. system voltage	1,500 V
IP rating	IP68
Protection class	II (acc. to IEC 61140)
Fire class	A (acc. to IEC 61730/UL 790) B _{ROOF} (t1) (acc. to EN13501-5)
Certified mechanical ratings as per IEC 61215	Pressure load up to 5,400 Pa (test load 8,100 Pa) Suction load up to 2,400 Pa (test load 3,600 Pa)
Qualifications	IEC 61215 (incl. LeTID) IEC 61730 PID IEC TS 62804 IEC 61701 IEC 62716 hail resistance class HW 3

GENERAL DATA

ELECTRICAL DATA (STC)

STC (Standard Test Conditions): Irradiation intensity 1,000 W/m², spectral distribution AM 1.5 | Temperature 25 ± 2 °C, in accordance to EN 60904-3

Please check the performance class availability!

Nominal power P _{max}	445 Wp	450 Wp	455 Wp	460 Wp
Nominal voltage V_{mp}	33.0 V	33.2 V	33.4 V	33.6 V
Nominal current Imp	13.5 A	13.5 A	13.6 A	13.7 A
Open circuit voltage Voc	39.6 V	39.8 V	40.0 V	40.2 V
Short circuit current lsc	14.0 A	14.0 A	14.1 A	14.2 A
Module efficiency	22.3 %	22.5 %	22.8 %	23.0 %

Measurement tolerances: Pmax ±5 %; VOC ±3 %; ISC ±3 %, IMP ±10 %

Reverse-current power rating IR: 30 A, operating modules with an external power source is only permissible if using a phase fuse with a tripping current of \leq 30 A.

THERMAL FEATURES

Operating temperature range	-40 +85 °C
Ambient temperature range	-40 +45 °C
Temperature coefficient Pmax	-0.29 %/K
Temperature coefficient Voc	-0.25 %/K
Temperature coefficient Isc	0.05 %/K
NMOT	42 °C

ELECTRICAL DATA (WEAK LIGHT AND BNPI)

Weak light conditions: Irradiation intensity 200 W/m², Temperature 25 °C, Wind speed 1 m/s, load operation

BNPI: Bifacial Nameplate Irradiance G = 1000 W/m² + ϕ * 135 W/m² ϕ = MIN (ϕ_{Isc} , ϕ_{Pmax}), ϕ_{Isc} = 80 %, ϕ_{Voc} = 100 %, ϕ_{Pmax} = 80 %

Nominal power P _{max@STC}	445 W	450 W	455 W	460 W
Nominal power P _{max @200} W/m ²	87.2 W	88.2 W	89.2 W	90.2 W
Nominal power Pmax@BNPI	490 W	496 W	501 W	506 W
Open circuit voltage Voc@BNPI	39.7 V	39.9 V	40.1 V	40.3 V
Short circuit current Isc@BNPI	15.4 A	15.4 A	15.5 A	15.6 A

Measurement tolerances: Pmax ±5 %; VOC ±3 %; ISC ±3 %, IMP ±10 %

Reduction of module efficiency when irradiance is reduced from 1,000 W/m² to 200 W/m² (at 25 °C): 4±2 % (relative) / –0.6±0.3 % (absolute).

TRANSPORT AND PACKAGING

Modules per pallet	31	
Pallets per container	26	
Stacked pallets/pallets per truck	14 / 28	
Gross weight per pallet	809 kg	
Gross weight per stacked pallet (max. 2)	1,618 kg	
Pallet dimensions (packing size)	1,800 x 1,140 x 1,250	